

29-31 Richland St. Kingsgrove. Sydney NSW 2208 Australia Phone: 02 9554 9600 | Fax: 02 9554 9433

enquiries@domuslighting.com.au | www.domuslighting.com.au

Installation Manual

NEO-PRO-35-REC

Date: 11/2022

| Varia | | — Item No. | | C I = T | | | |
|----------|--------------|------------|-------|------------------|-----|---|-----|
| Blk | Wht Item No. | | | Colour Iemp | | | |
| 20919 | 20920 NEO-P | RO-35-REC | Tri-c | olour Switchable | | | |
| TI I (I | \JEQ_ | 0 F DE | 1 01 | 1 1 | 1 1 | 1 | 1.1 |

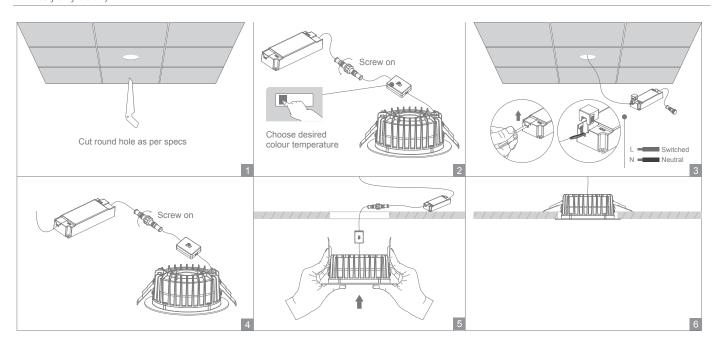
Thank you for purchasing your new NEO-PRO-35-REC Downlight, Please take the time to read and understand the instruction sheet below. Failure to do so may void warranty.

Specifications

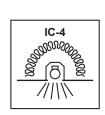
| Voltage: | 240V | Lumen (±5%): | Warm White 3000K - 3200Lm Neutral White 4000K - 3400Lm White 5700K - 3300Lm | Dimmable: | Yes* | | | |
|----------|------|--------------|---|------------|-----------|--|--|--|
| Power: | 35W | Beam Angle: | 90° | IP Rating: | 65** | | | |
| CRI: | ≥80 | CCT: | 3000K - 4000K - 5700K | Lifespan: | 50,000hrs | | | |

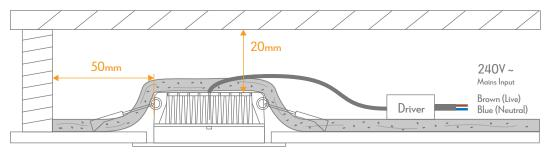
^{*}Fully dimmable with suitable dimmers.

^{**}IP65 from front only.



Minimum clearance distances to flammable building elements.





- The LED driver is NOT suitable for covering with insulation material.
- Warning-Risk of overheating or fire if the clearance distances are compromised.
- The flexible cable cannot be replaced, if this cable is damaged the luminaire will need to be replaced.
- The light source of this luminaire is not replaceable; at the end of life the whole luminaire should be replaced.

Note:

- -The lamp must be installed by professional electrician
- -Ensure the power supply is switched off before fitting this product
- -Do not touch the lamp when in use
- -Keep away from hot steam and corrosive gas